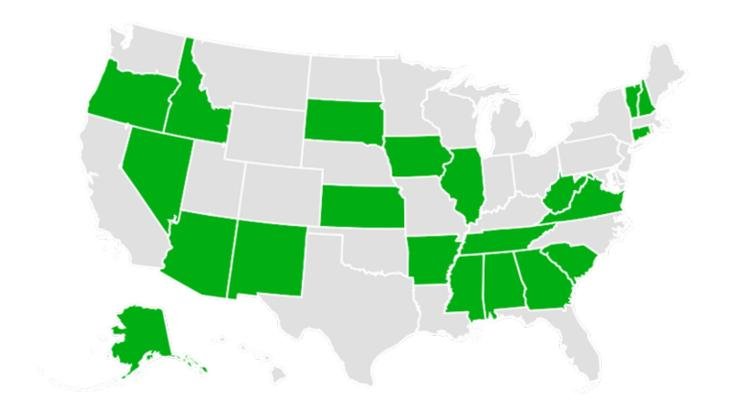


STATE ADVISORY RESOURCES

South Dakota Residual Market March 2023

Plan Data

Includes 22 NCCI Plan Administration Jurisdictions



Alabama

Alaska

Arizona

Arkansas

Connecticut

DC

Georgia

Idaho

Illinois

Iowa

Kansas

Mississippi

Nevada

New Hampshire

New Mexico

Oregon

South Carolina

South Dakota

Tennessee

Vermont

Virginia

West Virginia



State of the Residual Market

Premium continues a gradual decline—aided by depopulation programs



High hazard concentration creates potential volatility





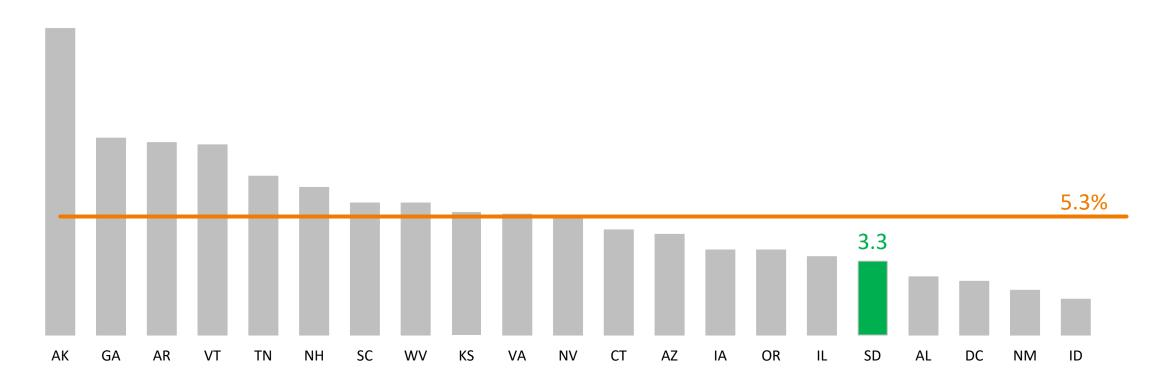
Uncollectible premium is a concern

Source: NCCI's Residual Market Forum 2023, State of the Residual Market presentation.



Assigned Risk Plan Market Share Percentage by Jurisdiction

As of 12/31/2021*



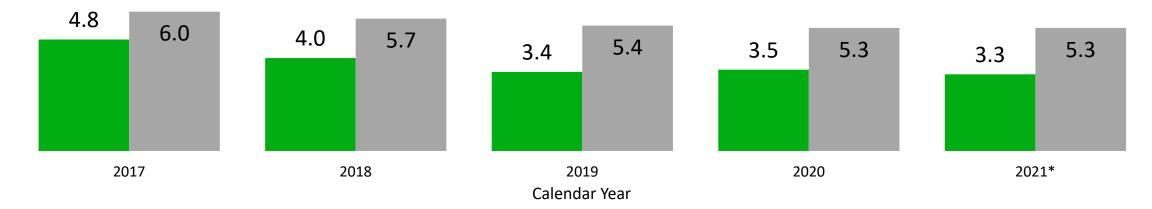
*Preliminary

Market share percentages are from NCCI's 2021 Residual Market Management Summary.



South Dakota Residual Market Share Compared to All Plan Jurisdictions Market Share

Plan Premium as a Percentage of Direct Written Premium



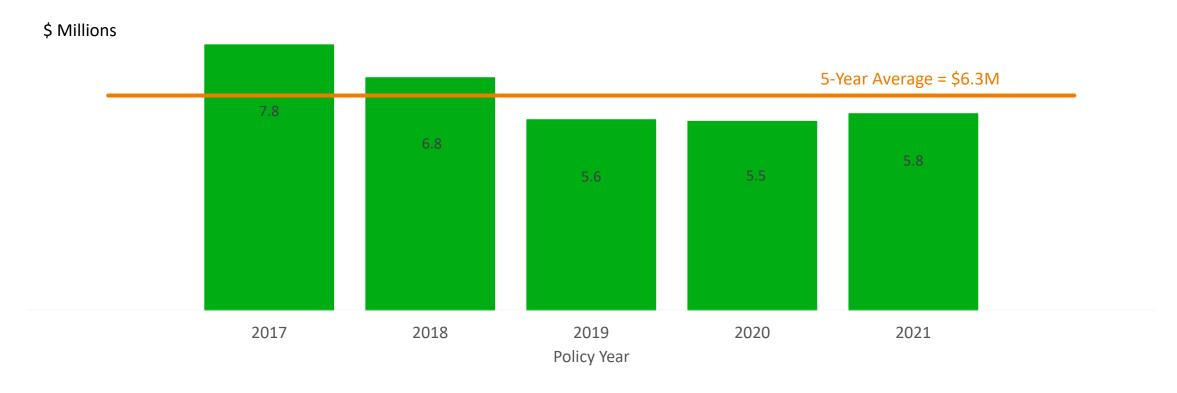
*Preliminary

Market share percentages are from NCCI's 2021 Residual Market Management Summary.



South Dakota Residual Market Plan Premium

As of 12/31/2021

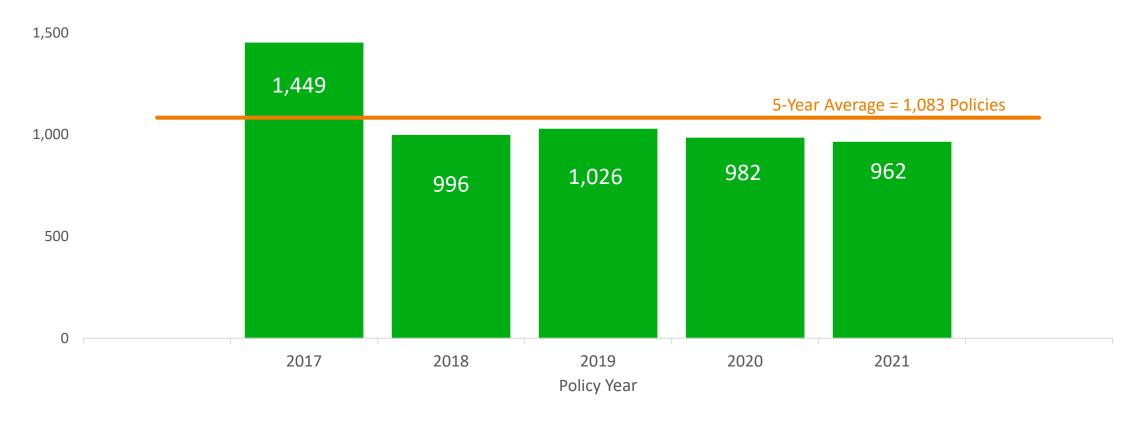


Premium data is on a policy year basis as reported to NCCI, for policies effective from January 1 through December 31, including prorated cancellations, with all policies' premium associated with the dominant state.



South Dakota Residual Market Policy Counts

As of 12/31/2021

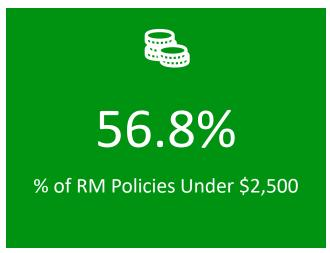


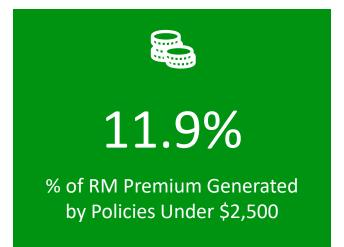
Policy data is on a policy year basis as reported to NCCI, for policies effective from January 1 through December 31, including prorated cancellations, with all policies' premium associated with the dominant state.



South Dakota Residual Market (RM) Policy Information



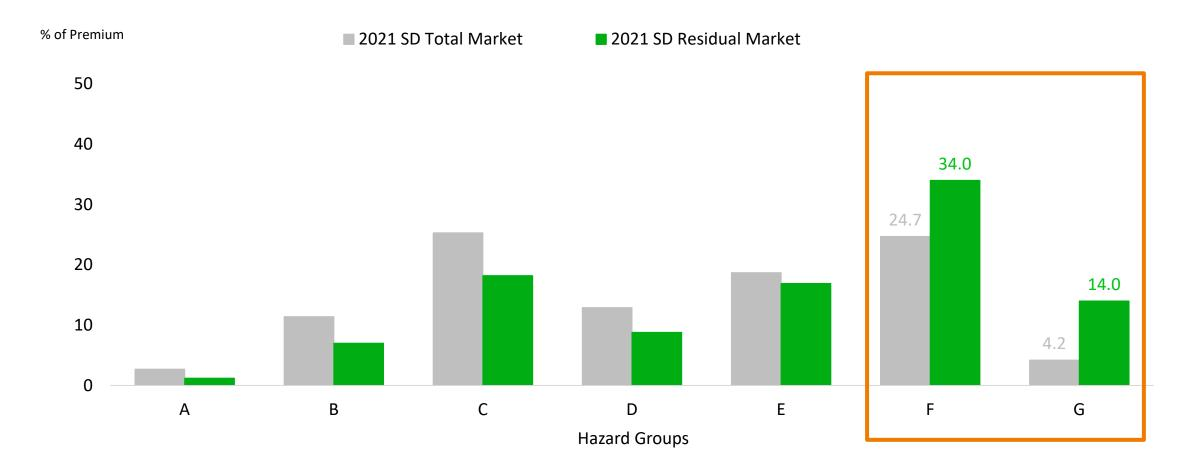




Premium and policy data is on a policy year basis as reported to NCCI, for policies effective from January 1, 2021, to December 31, 2021, including prorated cancellations, with all policies' premium associated with the dominant state.



Hazard Groups F and G Account for 48% of the Residual Market Premium

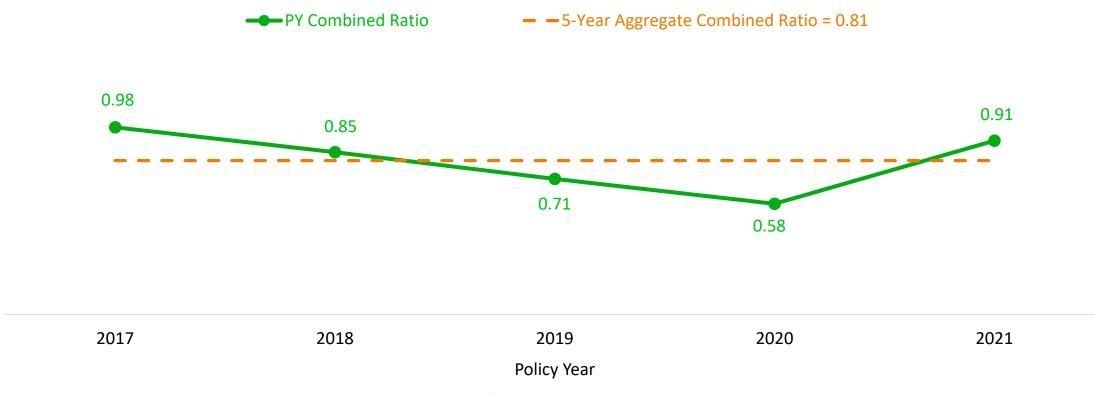


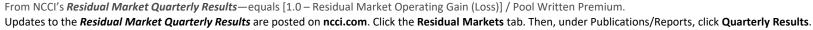
Premium data is on a policy year basis as reported to NCCI, for policies effective from January 1, 2021, to December 31, 2021, including prorated cancellations, with all policies' premium associated with the dominant state.



South Dakota Reinsurance Pool's Combined Ratios Over the Past Five Years

Estimated Policy Year Combined Ratios as of 9/30/2022

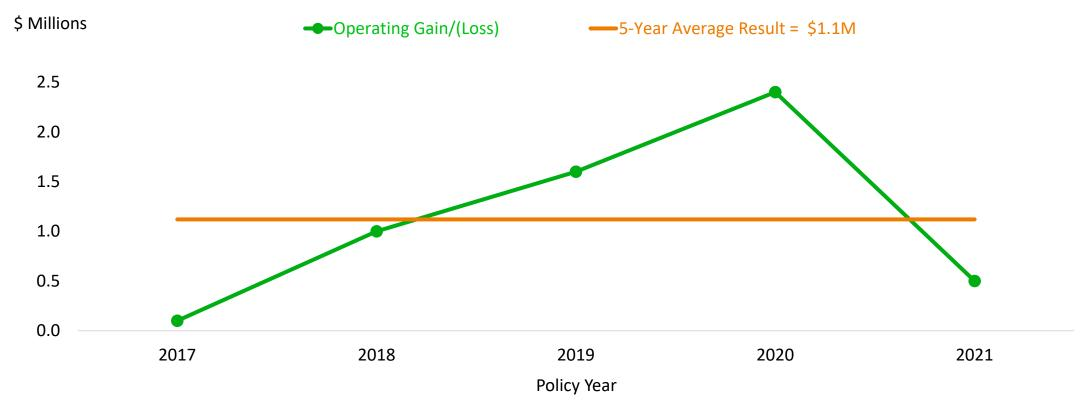






South Dakota Residual Market Reinsurance Pool Net Operating Results

Estimated Net Operating Gains and Losses Projected to Ultimate as of 9/30/2022



From NCCI's **Residual Market Quarterly Results**—the financial statement presentation that reflects the excess of earned premium over incurred losses, less all operating expenses, plus all investment income in this state. Updates to the **Residual Market Quarterly Results** are posted on **ncci.com**. Click the **Residual Markets** tab. Then, under Publications/Reports, click **Quarterly Results**.



South Dakota Residual Market

COVID-19 Claims

- Limited direct impact on residual market losses
- Uncertain indirect impact on premium/collectability



Volume and Market Share

- Overall decrease in premium and policy count
 - Relatively low residual market share

Approximately 48% of residual market premium in high hazard groups F and G reflects possible volatility in losses and operating results





The residual market has been self-funded over the past five years





CONTACT US



Dan Nelson
State Relations Executive
dan_nelson@ncci.com



Rob Moss
Actuary I
robert_moss@ncci.com