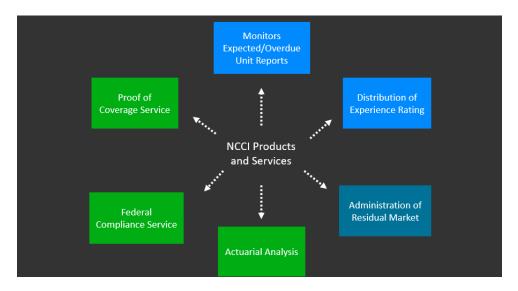


Researching and Correcting Policy and POC Edits

Chapter 1: NCCI Policy Edit Strategy

NCCI Products and Services

- Over the years, the use of Policy Data in NCCI's downstream processes has increased
- The Policy Data that you report is widely used for many NCCI products and services



Policy Data in NCCI

- All Policy Data goes through our editing process
- Identified issues are communicated via Data Reports

Policy Data and Proof of Coverage Edits

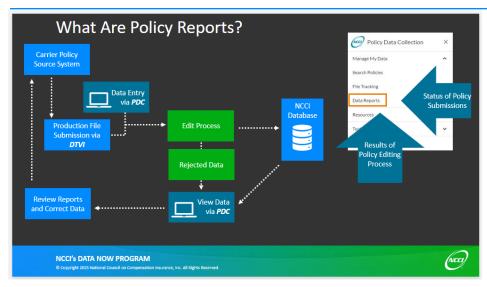
- NCCI Policy Data Edits
 - Performed on all Policy Data
 - Indicates if corrective action is needed
- State Proof of Coverage (POC) Edits
 - Specific data elements
 - Compliance issues

Chapter 2: Navigating to Data Reports

- Policy Data reports provide key details about:
 - o The status of policy submissions
 - o Rejects and errors that may require corrective action



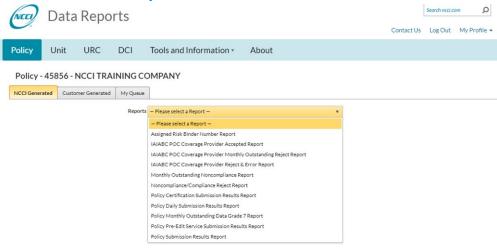
Researching and Correcting Policy and POC Edits



Accessing Policy and POC Reports

- NCCI provides multiple ways to navigate to your policy reports in the Data Reports tool
 - o ncci.com—Data Reporting, Policy and POC, Data Reports
 - o Data Transfer via the Internet (DTVI)—File Tracking, Policy, Go to Report
 - o Policy Data Collection tool (PDC)—Data Reports

NCCI-Generated Reports



- Policy Submission Results Report
 - Created upon a file submission
 - o Details all transactions that received an edit
- Policy Daily Submission Results Report
 - o A daily report
 - Includes policy transactions or records
 - Submitted the prior day
- Policy Monthly Outstanding Data Grade 7 Report
 - Monthly Report



Researching and Correcting Policy and POC Edits

- Policy transactions
- A record(s) has an outstanding Data Grade 7
- Policy Pre-Edit Service Submission Results Report
 - File submission results
 - o Processed via NCCI's Policy Pre-Edit Service


Customer-Generated Policy Reports



- Policy Reject & Error Report
 - o Identifies rejects and errors resulting from customized criteria
- Policy Risk ID Report
 - o Provides a list of policies with associated Risk ID

Chapter 3: Policy and POC Reporting Guidebook Editing Process

Edit Matrix Access





Policy Edit Matrices

Policy and Proof of Coverage Reporting Guidebook

Policy Edit Matrix—Production

The Policy Edit Matrix—Production lists all edits currently applied to your Policy Data submissions and includes details such as Edit Number, Edit Message, and Data Field applicability. NCCI provides updates to the Policy Edit Matrix—Production to include the most current information on NCCI's policy editing. Use the matrix when addressing edits identified in your Policy Data reports or in the Policy Data Collection tool.

Access the Policy Edit Matrix—Production:

- Microsoft® Word (Downloadable Version)
- PDF Format (Viewable Version)

Policy Edit Matrix—Future Enhancements

The Policy Edit Matrix—Future Enhancements lists all edits scheduled for future implementation and includes details such as Edit Number, Edit Message, and Data Field applicability. It provides lead time and projected implementation dates for planned changes to policy editing.

- Microsoft® Word (Downloadable Version)
 PDF Format (Viewable Version)



Policy Edit Matrix Production



POLICY EDIT MATRIX—PRODUCTION (August 2, 2024, Release)

Record	Edit	Data				Transaction	
Type	Number	Grade	Data Field	Edit Message	Edit Description	Code	Change Effective Date/Changes
03	0002-01	9	Address—City	PRIMARY ADDRESS-CITY IS MISSING	The Type of Address is 1 (insured Mailing Address) and the City field is blank.	01, 02, 04, 06, 08, 10, 14, 15, 16	03/11/2014—Transaction Code 16 [Coverage Notice Binder] added to this edit. 05/27/2010—Specified the Transaction Codes [Trans Code]. 02/25/2010—Adjusted the name of the data field. 05/03/2004—This edit has been modified to exclude compliance transactions.
03	0002-02	6	Address—City	STRUCTURED LOCATION-CITY IS MISSING	The Type of Address is 2 (Location), the Address Structure Indicator is 1 (Structured Format) and the City field is blank.	01, 02, 04, 06, 08, 10, 14, 15, 16	10/31/2000—Edit added. 03/11/2004—Transaction Code 16 [Coverage Notice Binder] added to this edit. 05/27/2010—Specified the Transaction Codes [Trans Codes]. 02/25/2010—Adjusted the name of the data field.
							05/03/2004—This edit has been modified to exclude compliance transactions. 10/31/2000—Edit added.

Explanation of Edit Numbers

Edit number is a unique six-digit identifier:

- **Data Element Number**
- **Edit Sequence Number**

0004-09

Data Element Number

Edit Sequence Number

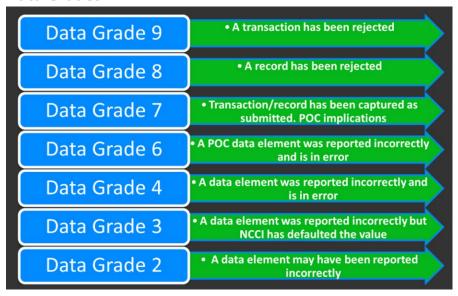


Researching and Correcting Policy and POC Edits

Edit Types

- Field
 - o Ensure that the value in each field is acceptable according to the submission guidelines
 - Example: The Deductible Amount Per Claim/Accident field is blank or contains nonnumeric characters (0052-01)
- Logical
 - Verify that the data is reasonable in relation to one or more other fields
 - Example: The Basis of Deductible Calculation Code is 01, 02, 07, 08, 09, 10, or 11 and the Deductible Amount Per Claim/Accident is not greater than zero (0052-02)
- Relational
 - Compare the data in a specific field with another field contained in the same submission and/or previously submitted data
 - Example: The Estimated Exposure Amount field is missing or zero while the Estimated Premium Amount field is greater than zero (0067-05)

Data Grades



Chapter 4: Reviewing and Correcting Policy Edits Edit 0004-09

- Error
 - o 0004-09—Street Address
 - An Address Type 2 was reported linked to the primary insured name and mailing address state and that address was already reported as an Address Type 1
 - o Data Grade 8—on Address Record 03
- Correct the Error
 - According to the Guidebook, an Address Type 1 is considered a Location of Operation for proof of coverage purposes

NCCI

Data Now Program (DNP)

Researching and Correcting Policy and POC Edits

Edit 0004-10

- Error
 - o 0004-10—Address-Street
 - Address Record is reported with an Address Type 2 for a Location of Operation's Address with an invalid value such as "Various Locations"
 - Date Grade 4 on Address Record (Record Type 03)
 - o Implemented: Fourth Quarter 2023
 - o In Second Quarter 2025, Edit 0004-10 will be modified to a Data Grade 8 edit for all transactions with Policy Effective Dates of July 1, 2025, and subsequent.
- Correct the Error
 - Verify address reporting requirements in the POC State Guide
 - Report either an Address Type 6—No Physical Location or an Address Type 2 with an out-ofstate address

Edit 0236-04

- Error
 - o Edit 0236-04—State Code
 - An Exposure Record has been submitted without the corresponding State Premium Record (Record Type 04)
 - o Data Grade 8
- Correct the Error
 - Verify if additional states should be added to the policy on the State Premium Record
 - Add the new state and link to new exposure
 - o Update the Total Estimated Standard Premium on the Header Record

Edit 0037-11

- Error
 - Existing Edit 0037-11—Class Code
 - A deductible statistical code credit amount was reported, and the transaction does not include a Record Type 43—Deductible Endorsement Record
 - Modifying Data Grade 4 to 8 on Exposure Record (Record Type 05)
- Correct the Error
 - The deductible statistical codes are 9664, 9663 and 9657
 - o Report a Deductible Endorsement Record 43 if reporting any of these class codes

Edit 0234-03

- Error
 - o 0234-03 Industry Code
 - Industry Code is missing or invalid
 - Standard Industrial Classification (SIC)—No Longer Accepted
 - Address Record (Record Type 03)
 - o Data Grade 4
- Correct the Error
 - Report a valid NAICS code



Researching and Correcting Policy and POC Edits

o https://www.census.gov/eos/www/naics/

Edit 0314-01

- Error
 - o 0314-01—Email Address
 - o Field is Invalid
 - Address Record (Record Type 03)
 - o Data Grade 3
- Correct the Error
 - o Report a valid email format: username, the @ symbol and domain
 - o At least one character before the @ sign and at least one character between the @ and . (dot)
 - o Example: dnp@ncci.com
 - o Correcting an Invalid Character
 - www.ascii-code.com

a	ASCII Ta	able 🕶	ASCII Charac	ters	ASCII Art	Articles	FAQ	Facts	History	Glossary	Con	npare	English 🕶	Resource	ces 🕶
	194	30	2 (2		11000010		А		80	#194;			Â	Latin capital letter A with circumflex	
	195	303	C3		11000011		Ã		8	#195;		8	Ã	Latin capital letter A with tilde	
	196	304	C4		11000100		Ä		80	#196;		ė	Ä	Latin capital letter A with diaeresis	
	197	305	C5		11000101		Å		8	#197;		Å		Latin capital letter A with ring above	
	198	306	C6		11000110		Æ		8	#198;		Æ		Latin capital letter AE	
	199	307	7 C7		11000111		Ç		8	#199;		8	kCcedil;	Latin capital letter C with cedilla	
	200	310	C8		11001000		È		8	#200;		8	kEgrave;	Latin capital letter E with grave	
	201	311	C9		11001001		É		84	#201;		8	kEacute;	Latin capital letter E with acute	
	202	241			44004040		A		_	"202			0.00	1 2 5 11 0 E 51 1 B	

Chapter 5: Proof of Coverage (POC)

Background

- Verifies that employers have workers compensation
- NCCI provides key coverage information
 - o Industrial accident boards
 - Department of Labor
 - Workers compensation commissions
- POC is state specific

Where to Find State Requirements

- POC State Guide
- Policy and POC Reporting Guidebook

Importance of POC

- States' daily functions
- Data accuracy
- Research and development of internal reports
- Ensures compliance

How Do States Verify POC?

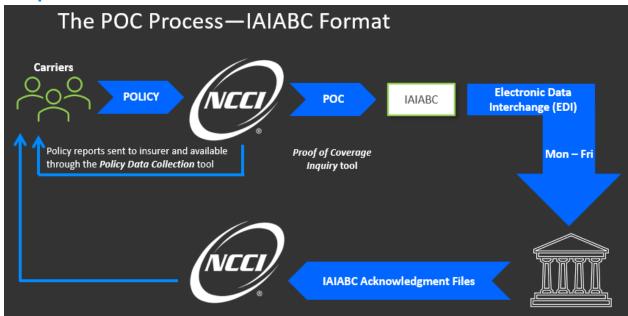
Proof of Coverage Inquiry (POCI)



Researching and Correcting Policy and POC Edits

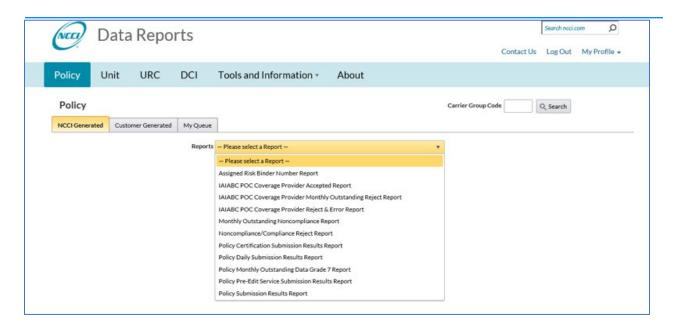
- States' internal systems
- Employer communication
- Other states' regulatory agencies
- Anonymous tips

Chapter 6: The POC Process



- 1. Carriers report their Policy Data to NCCI.
- 2. We then process the data and return Policy Data reports to the carriers to assist with taking any necessary corrective action.
- 3. The data is then sent in the International Association of Industrial Accident Boards and Commissions (IAIABC) format as a file to the states Monday through Friday. The state will process the file in one to two days.
- 4. This information is also made available to POC State Regulators through our POC Inquiry Tool.
- 5. Some states will process the data through their database and will send Acknowledgement files back to NCCI.
- 6. NCCI will then process the Acknowledgment files and return POC data reports to the carrier that are accessible through the Data Reports tool.





Chapter 7: POC Data Reports

Policy Data Reports vs. IAIABC POC Data Reports

- Policy
 - o Policy reports
 - o Data Grade Edits
 - o Resolves immediately once corrected
- POC
 - IAIABC POC reports
 - State Reject or Error
 - Takes a few days for the state to receive corrections

POC Data Reports

- POC Transaction Report
 - o POC Transaction, Policy, and Employer information sent to the state
- IAIABC POC Coverage Provider Accepted Report
 - o POC transactions that were accepted
- IAIABC POC Coverage Provider Reject & Error Report
 - o POC transactions that were rejected or in error
- IAIABC POC Coverage Provider Monthly Outstanding Reject Report
 - o POC transactions that were rejected



Researching and Correcting Policy and POC Edits

IAIABC POC Coverage Provider Reject & Error Report

Create I	Date: 01/0	07/2021						Natio	onal Counc	il on Comp	ensatio	on Insurance, Inc.				
Create 7	Time: 03:	22:38 PM						Coverag	e Provider	Group ID:	99999	- DEP INSURAN	ICE			
							IAIABC P	OC Cove	rage Prov	ider Rejec	t & Er	ror Report - Jan	uary, 07 20	21		
Cov Prvdr ID	Code	Primary Insured Name		Pol Eff Dt			NCCI Trans Receive Dt	Code	Trans Set Type Eff Dt	Processed Trans	Type	Error Description	Data Element in Error	Supporting Data	Rec Seq Nbr	POC File
99999	000	Cobblers on 5th	DEPFL0001	12/13/2020	09-FL	14	12/12/2020	00/31/54	12/13/2020	12/13/2020	Reject	Error Description: Mandatory Field Not Present		Employer Record Name: Cobblers on 5th Nm Type: P/C Code: FEIN: 587963156 Address: 2900 NW 55TH ST City: MIAMI State: FL Zip Code: 331221113 Legal Status: Ind Cd: UI Nbr: Nbr of Emps: 2 Email: Emp Notify Date:	3602	FL18256

- 1. Cov Prvdr ID—Carrier Code—Key Field.
- 2. NCCI Branch Code—Branch listing for each carrier group.
- 3. Primary Insured Name.
- 4. Policy Number—Key Field.
- 5. Policy Effective Date—Key Field.
- 6. State—Identifies the POC state in error.
- 7. Pol Trans Code—Shows type of transaction. Verify that it is what you intended.
- 8. NCCI Trans Receive Dt—Date NCCI received the transaction.
- 9. IAIABC Triplicate Code—Identifies the actual POC transaction the state gets. In this example, 31 means an add and 54 means an employer location. Add Employer.
- 10. Trans Set Type Eff Dt—Date on which the transaction is effective.
- 11. Dt State Processed Trans—Date the state processes the transaction.
- 12. Error/Reject Type—Rejects are the most common acknowledgment from the states, but some states will accept transactions with errors. However, keep in mind that they still expect errors to be corrected. This report is the only report that will show you transactions that were rejected or identified with errors by the POC state. The Monthly Outstanding Report will only include POC transactions that were rejected by the POC state, but you will not see any of the errors.
- 13. Error Description—The general reason for the error or reject.
- 14. Data Element in Error—Helps to better identify the issue.
- 15. Supporting Data—Shows specifically what employer record is in error and what was reported.
- 16. Req Seq Nbr and POC File Name—Used more by NCCI to help us identify and assist carriers with resolving issues.



Chapter 8: Most Common Rejects and Errors

Example 1: Florida—Mandatory Field Not Present—Industry Code

		B 15%B		Pol Trans			Trans Set				Data Element in	
	Policy Number	Pol Eff Dt	State		Receive Dt		Type Eff Dt			Error Description	Error	Supporting Data
Cobblers on 5th	DEPFL0001	12/13/2020	09-FL	14	12/12/2020	00/31/54	12/13/2020	12/13/2020	Reject	Error Description:	Industry	Employer Record
										Mandatory Field	Code	Name: Cobblers on 5th
										Not Present		Nm Type:
												P/C Code:
												FEIN: 587963156
												Address: 2900 NW 55TH ST
												City: MIAMI
												State: FL
												Zip Code: 331221113
												Legal Status:
												Ind Cd:
												UI Nbr:
												Nbr of Emps: 2
												Email:
												Emp Notify Date:
												Emp Hotaly Date.

- What is in error?
- How can we tell?

Tips for Correcting the Error

- Do not correct the Data Grade 7 on the same day you originally submitted the policy
 - o Doing so will cause the state to reject the correction
- Industry code needs to be a valid North American Industry Classification System (NAICS) code
- Make sure your codes are up to date—NAICS are updated every five years
- Refer to the **POC State Guide** to see which codes a state requires

Example 2: Maine Unemployment Identification (UI) Number—Not Statutorily Valid

				Pol Trans	NCCI Trans	IAIABC Triplicate	Trans Set Type Eff	Dt State Processe	Error / Reject		Data Element in	
Primary Insured Name	Policy Number	Pol Eff Dt	State	Code	Receive Dt	Code	Dt	d Trans	Type	Error Description	Error	Supporting Data
NATURAL PAPER CO	DEPME0022	12/15/2020	18-ME	01	12/25/2020	00/10/01	12/15/2020	12/26/2020	Reject	Error Description:	Employer UI	Employer Record
										Not statutorily	Code	Name: NATURAL PAPER CO
										valid		Nm Type:
										State Comments:		P/C Code:
										0849 0930		FEIN: 15458614
										Error Text:		Address: 2424 FIELD AVE
										Employer UI Code		City: YORK
										(DN0329) check		State: ME
										digit is NOT vali		Zip Code: 24685
												Legal Status:
												Ind Cd: 424110
												UI Nbr: 261701006
												Nbr of Emps: 0
												Email:
												Emp Notify Date:

- How can we tell this is a new business transaction?
- What is in error?
- How can we tell if it is in error?



Researching and Correcting Policy and POC Edits

Tips for Correcting the Error

Check the POC State Guide:

POC Data Reporting Requirements

Data Elements:

- State Unemployment Number—An Employer Account Number (EAN), formerly called an Unemployment Insurance Account Number/Code (UIAN), is required for all employers having a location or employees in Maine. For new policies where the employer is a new entity, the EAN may not be known at the time of submission. In this instance, there is a default number 0000000002. Also, if an employer in the state of Maine is not required to pay unemployment compensation, a nonprofit for example, the default UIAN is 0000000003.
- State Unemployment Number—If the EAN number is unavailable after trying to get the number from the employer, please email the Maine WCB at EDI.WCB@maine.gov. The request should contain the name, address, FEIN, and policy number of the employer.
- reported.
- Refer to the POC Data Element Requirements Chart located in NCCI's Policy and Proof of Coverage (POC) Reporting Guidebook for all requirements

Address Reporting:

- A valid address is required for all employers with a location in Maine.
- When there is no physical location in the state, Maine will accept Employer Names linked to:
 - Address Type 6—No Physical Location or an Address Type 2—Location of Operations with an Out-of-State Address reported with State Code Link 18
 - The out-of-state address is preferred.

State Processing Exceptions:

Maine provides additional error codes on the IAIABC Coverage Provider Error and Reject Reports to assist in correcting
errors. The Maine IAIABC Code Reference Table (PDF) contains the code descriptions.



Researching and Correcting Policy and POC Edits

Example 3: Rhode Island UI Number—Mandatory Field Not Present

				Pol	NCCI	IAIABC		Dt State	Error /		Data	
				Trans	Trans	Triplicate	Trans Set	Processed	Reject		Element in	
Primary Insured Name	Policy Number	Pol Eff Dt	State	Code	Receive Dt	Code	Type Eff Dt	Trans	Type	Error Description	Error	Supporting Data
LIBERTY UTILITY	DEPRI0003	12/01/2020	38-RI	14	11/13/2020	00/31/87	02/01/2020	11/14/2020	Error	Error Description:	Employer UI	Employer Record
SERVICES										Mandatory Field Not	Code	Name: LIBERTY UTILITY SERVICES
										Present		Nm Type:
												P/C Code:
												FEIN: 333486517
												Address:
												City: State:
												Zip Code:
												Legal Status:
												Ind Cd: 339113
												UI Nbr:
												Nbr of Emps: 0
												Email:
												Emp Notify Date:
	-											+

- What is the issue?
- How can we tell?

Tips for Correcting the Error

- Rhode Island returns an error rather than a reject
- Check the **POC State Guide**:

POC Data Reporting Requirements

Data Elements:

 State Unemployment Number—The Rhode Island Department of Labor and Training requires the Unemployment Identification Number (UI)—also known as the Employer Registration Number (ERN)—data element to be reported for POC purposes.

If the UI or ERN is not available for one of the following reasons, report the corresponding default codes:

- Not Available—When the insurer cannot get the UI Number for an established employer, report the default code "000000001"
- New Employer—The UI Number is issued by the Rhode Island Division of Taxation after the employer has payroll.
 For new employers waiting for the assignment of a UI Number, report the default code "0000000002."
- Exempt Employer—For employers exempt per RIGL Section 28-42-8 that are not eligible for a UI Number, report the default code "0000000003."
- If Any Policy—Employers without employees in Rhode Island are not eligible for a UI Number. In this event, report the default code "0000000004."
- Exposure Without Payroll—For an employer with Rhode Island exposure and without Rhode Island payroll, report the default code "0000000004."
- Refer to the POC Data Element Requirements Chart located in NCCI's Policy and Proof of Coverage (POC) Reporting Guidebook for all requirements

Address Reporting-No Physical Location:

- When there is no physical location in the state, Rhode Island will accept Employer Names linked to:
 - Address Type 6—No Physical Location
 - Address Type 2—Location of Operations with an Out-of-State Address reported with State Code Link 38
 - · The out-of-state address is preferred

State Processing Exceptions:

None



Researching and Correcting Policy and POC Edits

Example 4: Idaho Email Address—Mandatory Field Not Present

Policy Number	Pol Eff Dt	State	Pol Trans Code	NCCI Trans Receive Dt	IAIABC Triplicate Code	Trans Set Type Eff Dt	Dt State Processed Trans	Error / Reject Type	Error Description	Data Element in Error	Supporting Data
DNPID001	10/01/2022	11-ID	02	10/02/2022	00/20/01	10/01/2022	10/03/2022	Reject	Error Description: Mandatory Field Not Present	Employer Email Address	Employer Record Name: DNP GROUP LLC Nm Type: PIC Code: FEIR: 099403541 Address: 2300 DIAMOND HILL RD City: Boise State: ID Zip Code: 837124747 Legal Status: Ind Cd: 561499 UN Nbr: Nbr of Emps: 8 Email: Empl Notify Date:

- 1. What type of transaction?
- 2. What is the error?

Federal Employer ID Number (FEIN) Edits

A Data Grade 7 edit will fire for the following:

- All the same numeric value
- Number sequences, such as 012345678
- Zeros in the last seven positions
- An invalid number pattern

New York State Processing

- Despite a 1% reject rate, New York makes up almost 25% of all transactions
- Continuous coverage—can contribute to rejects
- New York State Workers' Compensation Board (WCB) website
 - State will close out expired policies

Example 5: New York Duplicate Batch/Transaction—Policy Number

An example of a New York error:

Primary Insured Name	Policy Number	Pol Eff Dt	State	Pol Trans Code	NCCI Trans Receive Dt	Triplicate	Trans Set Type Eff Dt	Processe	Reject	Data Element in Error	Supporting Data
BIG APPLE HOLDING CO		12/22/2020	31-NY	02	11/26/2020	00/20/01	12/22/2020		Reject	Policy	Insured Record DEPNY0004

What is the issue?

Additional Research

Use New York's WCB website:

Search by FEIN

							Transact	tion List for Policy number DE	PNY0003		_			
Trans-	Processed	Ack-	Transaction	Received	Med-	Trans Eff D	Triplicate	Transaction Type	Carrier	Policy	Policy	Policy	Insured	Insured
Detail	Date	nowledge	Status	Date	ium	ate	Implicate	Transaction Type	ID	Number	Effective	Expire	Fein	Name
<u>Details</u>	11/26/2020	Accepted	Processed	11/26/2020	FTP	12/22/2020	00-42-60	Canceled by Insured	w000000	DEPNY0003	12/22/2020	12/22/2021	999999999	BIG APPLE HOLDING CO
<u>Details</u>	10/15/2020	Accepted	Processed	10/15/2020	FTP	12/23/2020	00-32-67	Include Corp Off/Partner/Sole Prop	w000000	DEPNY0003	12/22/2020	12/22/2021	999999999	BIG APPLE HOLDING CO
<u>Details</u>	10/15/2020	Accepted	Processed	10/15/2020	FTP	12/24/2020	00-20-01	Renewal Policy	w000000	DEPNY0003	12/22/2020	12/22/2021	999999999	BIG APPLE HOLDING CO

• Note that the policy number differs from the IAIABC report



Researching and Correcting Policy and POC Edits

Correct the Error

• Use a Key Field Change instead of submitting a renewal transaction to avoid a late-reporting penalty. If you are unable to submit a Key Field Change, instead send a new business transaction for a renewal.

Example 6: New York Invalid Event Sequence—Transaction Set Type Code

				Pol	NCCI	IAIABC	Trans Set	Dt State	Error /		Data	
				Trans	Trans	Triplicate	Type Eff	Processe	Reject		Element in	
Primary Insured Name	Policy Number	Pol Eff Dt	State	Code	Receive Dt	Code	Dt	d Trans	Type	Error Description	Error	Supporting Data
CANAL STREET IMPORTS	DEPNY6600	12/15/2020	31-NY	02	11/26/2020	00/20/01	12/15/2020	11/27/2020	Reject	Error Description:	Transaction	Insured Record 20
										Invalid event	Set Type	
										sequence	Code	

- What type of transaction?
- What is the issue?

Additional Research

Use New York's WCB website:

• Search by policy number



 Note for "WEB" under Medium—used when carriers submit a change directly to the New York website

Correct the Error

Contact NCCI to:

- Manually remove the reject
- Advise you in necessary corrections

Example 7: New York Invalid Event Sequence—Transaction Set Type Code

				Pol Trans	NCCI Trans			Dt State Processe			Data Element in	
Primary Insured Name	Policy Number	Pol Eff Dt	State	Code	Receive Dt	Code	Dt	d Trans	Type	Error Description	Error	Supporting Data
FAST TAXI CO	DEPNY70070	7/10/2020	31-NY	02	11/26/2020	00/20/01	7/10/2020	11/27/2020	Reject	Error Description:	Transaction	Insured Record 20
										Invalid event	Set Type	
										sequence	Code	

• What is the issue?

Additional Research

- Use New York's WCB website.
- Search by policy number.



Researching and Correcting Policy and POC Edits

						Tŗ	ansaction	List for Policy number DI	PNY70070					
Trans- Detail	Processed Date	Ack- nowledge	Transaction Status	Received Date	Med- ium	Trans Eff D ate	Triplicate	Transaction Type	Carrier ID	Policy Number	Policy Effective Date	Policy Expire Date	Insured Fein	Insured Name
<u>Details</u>	10/10/2020	Accepted	Processed	10/10/2019	WEB	10/10/2020	00-41-CE	WCB Closed Term- No Filling Received		DEPNY70070	7/10/2019	7/10/2020	999999999	FAST TAXIE CO
<u>Details</u>	5/1/2019	Accepted	Processed	5/1/2019	FTP	7/10/2019	00-32-67	Off/Partner/Sole Prop	w000000	DEPNY70070	7/10/2019	7/10/2020	999999999	FAST TAXIE CO
<u>Details</u>	5/1/2019	Accepted	Processed	5/1/2019	FTP	7/10/2019	00-20-01	Renewal Policy	w000000	DEPNY70070	7/10/2019	7/10/2020	999999999	FAST TAXIE CO

- Note "WEB" under Medium.
- WCB closed out the prior policy term. We can tell from the Triplicate and Transaction Type.

Correct the Error

- Contact NCCI for direction
- Reinstate the prior term on the New York website

Other State Websites

These states also have websites that are inquiry only:

- Kentucky
- Florida
- Nebraska
- Oregon

State Processing in Maine

- Only makes up 3% of POC transactions but 27% of rejects
- Identifies employers by matching:
 - Address
 - o FEIN
 - UI Number (Employer Account Number)
 - This can cause some rejects of out-of-state primary insureds
- Returns errors

Example 8: Maine Invalid Data Relationship

				Pol	NCCI	IAIABC			Error /		Data	
				Trans	1	Triplicate		Processed	Reject		Element in	
Primary Insured Name	Policy Number	Pol Eff Dt	State	Code	Receive Dt	Code	Type Eff Dt			Error Description	Error	Supporting Data
BANK CORP	DEPME0009	8/15/2020	18-ME	02	08/15/2020	00/20/01	11/10/2020	08/16/2020	Reject	Error Description:	Employer	Employer Record
										Invalid data	FEIN	Name: BANK CORP
										relationship		Nm Type:
										State Comments:		P/C Code:
										0748 0719 Error		FEIN: 817082127
										Text: Employer FEIN		Address: 52 ADAMS ST
										(DN0016) is not		City: GARDINER
										what WC has for		State: ME
										UIAN/DN329		Zip Code: 043451808
										Error with the PC1		Legal Status:
										record		Ind Cd: 522110
												UI Nbr: 0274300000
												Nbr of Emps: 1
												Email:
												Emp Notify Date:

- What type of transaction?
- What is the issue?



Researching and Correcting Policy and POC Edits

Correct the Error

Contact the state to validate the reported FEIN and UI Number combination.

Example 9: Maine No Match on Database—Prior Policy Number

Prim	nary Insured Name	Policy Number	Pol Eff Dt	State	Pol Trans Code	NCCI Trans Receive Dt	IAIABC Triplicate Code	Trans Set Type Eff Dt	Dt State Processe d Trans	Reject	Error Description	Data Element in Error	Supporting Data
MORE	ERSITY BOOKS AND	DEPME111	12/01/2020	18-ME	02	08/04/2020	00/20/01	12/01/2020	08/05/2020			Prior Policy Number	Insured Record DEPME0707
											State Comments: 0834		
											Error Text: Prior Policy Number (DN0324) is NOT		
											in the WCB database		

- What type of transaction?
- What is the issue?

Additional Research

Check whether prior term was also rejected.

Correct the Error

- Go back to the first rejected term and get that policy accepted
- Contact NCCI for assistance

State Processing in Kentucky

- Makes up 8% of rejects
- State website
- Because of continuous coverage, a prior policy number can cause issues
- Will reject addresses not validated by US Postal Service
- Current coverage only—if a change is reported on multiple previous policy years, KY will only accept the first change reported

Example 10: Kentucky No Match on Database—Prior Policy Number

				Pol	NCCI	 Trans Set			Data	
Primary Insured Name	Policy Number	Pol Eff Dt	State	Trans	Trans Receive Dt	 Type Eff Dt	 	Error Description	Element in Error	Supporting Data
-	DEPKY121212	12/06/2020						Error Description:		Insured Record
								No match on	Number	DEPKY000817
								database		

- What type of transaction?
- What state?
- What is the issue?

Correct the Error

- Error occurred because:
 - KY is still on the POC 2.1 file format, which does not include "Reason State Was Added to Policy— Added at Time of Renewal"



Researching and Correcting Policy and POC Edits

- \circ KY is continuous coverage, so they look for that prior policy number
- Contact NCCI to resubmit the transaction as an "Add jurisdiction"

Example 11: Kentucky Mandatory Field Not Present—Employer Address Line 1

Primary Insured Name	Policy Number	Pol Eff Dt	State	Pol Trans Code	NCCI Trans Receive Dt	IAIABC Triplicate Code	Trans Set Type Eff Dt				Data Element in Error	Supporting Data
GRIFTH'S FEED AND SUPPLY	DEPKY140014	11/01/2020	16-KY	08	12/13/2020	00/31/54	11/01/2020	12/14/2020	Reject	Error Description: Mandatory Field Not Present		Employer Record Name: GRIFTH'S FEED AND SUPPLY Nm Type: P/C Code: FEIN: 987963147 Address: 1 MAIN ST City: FRANKFORT State: KY Zip Code: 40601 Legal Status: Ind Cd: 236220 UI Nbr: Nbr of Emps: 7 Email: Emp Notify Date:

- What is the state?
- What is the type of transaction?
- What is the issue?

Additional Research

Check the *POC State Guide* to determine whether the state accepts Address Type 6.

Correct the Error

- Delete the incorrect Address Record
- Add the corrected Address Record

Example 12: Nebraska Duplicate Batch/Transaction—Entire Transaction

D-id N	Delian Harris	D-15# D4	84-4-	Pol Trans	NCCI Trans	IAIABC Triplicate		Processe			Data Element in	
Primary Insured Name		Pol Eff Dt	State		Receive Dt		Dt	d Trans		Error Description		Supporting Data
TEDS CUSTOM TRUCKS	DEPNE151515	09/15/2020	26-NE	08	08/21/2020	00/31/87	09/15/2020	08/22/2020	Reject	Error Description:	Entire	Employer Record
										Duplicate	Transaction	Name: TEDS CUSTOM TRUCKS
										Batch/Transaction		Nm Type:
												P/C Code:
												FEIN: 6641258743
												Address:
												City: State:
												Zip Code:
												Legal Status:
												Ind Cd: 335999
												UI Nbr:
												Nbr of Emps: 6
												Email:
											l	Emp Notify Date:
												and training and

- What is the state?
- What is the issue?



Researching and Correcting Policy and POC Edits

Additional Research

Check the POC State Guide:

POC Data Reporting Requirements

Data Elements:

 Refer to the POC Data Element Requirements Chart located in NCCI's Policy and Proof of Coverage (POC) Reporting Guidebook for all requirements

Address Reporting-No Physical Location:

- When there is no physical location in the state, Nebraska will accept Employer Names linked to:
 - Address Type 6—No Physical Location
 - Address Type 2—Location of Operations with an Out-of-State Address reported with State Code Link 26
 - The out-of-state address is preferred
 - Nebraska will reject an employer linked to an Address Type 6—No Physical Location if that same employer is already linked to a Nebraska address

State Processing Exceptions:

Nebraska will reject a POC transaction and require an explanation when the state is being readded to a policy. If this
occurs, contact NCCI to resend the POC transaction.

Correct the Error

- Delete the no specific location
- When the system processes the delete overnight, it will remove the reject

Example 13: Florida Must Be Valid Content—Transaction Set Type Eff Dt

				Pol Trans	NCCI Trans	IAIABC Triplicate		Processe			Data Element in	
Primary Insured Name		Pol Eff Dt	State		Receive Dt		Dt	d Trans		Error Description		Supporting Data
EMP 2 GO PEO III	DEPFLPEO0180	10/01/2020	09-FL	14	07/01/2020	00/31/54	12/18/2020	07/4/2020	Reject	Error Description:	Transaction	Employer Record
												Name: EMP 2 GO PEO III
										content		Nm Type:
												P/C Code:
												FEIN: 887721346
												Address: 4949 TAMIAMI TRL N
												City: NAPLES
												State: FL
												Zip Code: 34103
												Legal Status:
												Ind Cd: 561730
												UI Nbr:
												Nbr of Emps: 50
												Email:
												Emp Notify Date:

What is the issue?

Additional Research

Was the employer previously added to the policy with a different effective date?

Correct the Error

- Florida will only accept a 10/01/2020 effective date
- It is important to understand each state's reporting rules



• If you need to add the employer back, you must add it back as of the original effective date for the state to accept it

NCCI Tips to Avoid POC Edits:

- Report Policy Data consistently year over year
- Avoid reporting bogus data
- Make the same changes in PDC system and your source system

Chapter 9: Key Takeaways

- Work your Policy and POC reports daily
- Report accurate data and make corrections when necessary
- Wait a day after submission before making corrections to Data Grade 7 on establishing coverage transactions
- POC rejects and errors take time to resolve
- States will return different reject or error reasons for the same issue

The NCCI content in the presentations and related materials is provided solely as a reference tool for informational purposes only. NCCI expressly disclaims any and all warranties of any kind as to the presentations and materials, with such being provided "AS IS." Any data shown in the presentation or materials is for demonstration purposes only and does not reflect actual data in a tool.